

THOSE WHO DUTLAST, OUTHUNT. We are defiant of the thermometer. We're sovereign from the state of degrees. We scoff at the mercury when it dips below 0° because a lack of Fahrenheit doesn't bother us. Cold isn't a four-letter word - it's our friend. We exist because people don't want to think about the elements. They want to be in their element. We invite you to join us and discover what we've known all along: ArcticShield® provides the products, the Retain™ and Retain™ Active technologies, for people who see the advantage in staying out longer. STAY OUT LONGER

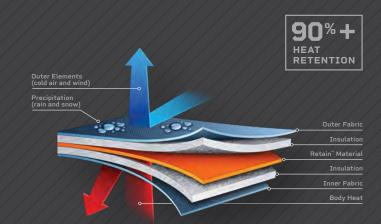
STAY OUT LONGER





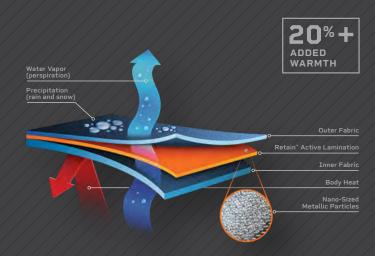
LOCKS HEAT IN

Retain™ technology is an aluminized polypropylene core layer in the fabric system. This thin aluminized layer captures and returns up to 90% of your body heat back to you. Simultaneously, it deflects cold outside air away from the skin to keep sportsmen and women out longer, despite the conditions.



LIGHTWEIGHT & BREATHABLE WARMTH

Retain™ Active technology utilizes nano-sized metallic powder formulated into the apparel laminate. This thin layer of thermal insulation efficiently retains body heat and delivers more than 20% added warmth back to the body. It's breathable and wicks moisture away from the body in various climates.





With our Retain™ heat retention technology, these Boot Insulators and Gaiters help you stay out longer in your tree stand or blind. Lightweight, easy to pack and constructed of durable materials, these two legendary products make it easy to defy the wind, water, and thermometer.

BOOT INSULATORS

- Retain™ heat retention technology
- Polyester outer shell and liner
- Windproof Water resistant
- Lightweight
 Packable
- Roll up to fit in your pocket or backpack
- U.S. Patent No. 6,185,845 B1
- * If in-between sizes, or if intending to wear over thick, heavily insulated boots, choose the next larger size.



GAITERS

- Retain™ heat retention technology
- Durable outer shell material
- Waterproof
 Windproof
- Full length heavy-duty zipper
- · Full length front padding
- Adjustable top strap
- Adjustable stirrup strap
 Lace hook

SIZES AVAILABLE

- LARGE (16" height x 17" bottom opening x 17" top opening)
- X-LARGE (18" height x 18.5" bottom opening x 20" top opening)





REALTREE EDGE

Sizes: S-2XL / 5230



MOSSY OAK BREAK-UP COUNTRY

Sizes: M-2XL / 5230



REALTREE	EDGE®
523000-804-020-18	S (6-7)
523000-804-030-18	M (8-9)
523000-804-040-18	L (10-11)
523000-804-050-18	XL (12-13)
523000-804-060-18	2XL (14-15)
MOSSY	
BREAK-UP CO	DUNTRY®
523000-851-030-19	M (8-9)
523000-851-040-19	L (10-11)
523000-851-050-19	XL (12-13)
523000-851-060-19	2XL (14-15)
BLAC	К
523000-700-030-17	M (8-9)
523000-700-040-17	L (10-11)
523000-700-050-17	XL (12-13)
523000-700-060-17	2XL (14-15)



REALTREE EDGE

Sizes: L,XL / 5231

REALTREE EDGE®		
523100-804-040-19	L	
523100-804-050-19	XL	



When the mercury drops and cold winds howl, this Body Insulator Suit says: challenge accepted. It's been designed and constructed with Retain™ heat retention technology to keep you warm and safe. Prepare for the cold, protect your body heat, and stay comfortable while you outlast and outhunt your buddies.

CLASSIC ELITE BODY INSULATOR SUIT

- Retain™ heat retention technology throughout the entire body
- · Waterproof, windproof shell waterproof laminate with taped seams
- · Soft, quiet shell fabric
- · Detachable hood snaps on/off
- Safety harness strap pass through slot allows you to wear a safety harness underneath
- · EZ pull zipper tabs able to pull with gloves on
- Long pull main zipper easy to get in/out of the suit
- Large armhole zippers easy to get arms in and out, even with a jacket on
- Internal pockets open top pockets for easy access to accessories
- Inner shoulder straps keeps the suit on you if wearing it unzipped
- Boot shaped foot area accommodates even the largest of boots without being cumbersome
- \cdot Rubberized print on the bottom of the foot
- provides grip in the blind/stand
- · Blaze orange cape snaps on/off
- to meet hunter orange requirements
- Carry harness easy to roll/pack/carry the suit in and out














REALTREE EDGE Sizes: S-2XL / 5551



[Includes Blaze Orange Cape and Allows for tree Harness]

REALTREE EDGE®		
555100-804-020-18	S (5'-5'4")	
555100-804-030-18	M (5'4"-5'8")	
555100-804-040-18	L (5'8"-6')	
555100-804-050-18	XL (6'-6'4")	
555100-804-060-18	2XL (6'4"-6'8")	



When the cold, wind, and rain are a problem, this series offers a durable, quiet, rugged solution.
Waterproof, windproof, and made with Retain™ heat retention technology the Classic line ensures dryness and warmth while providing ample pockets to keep your hunting essentials close at hand, ready for action.

CLASSIC ELITE PARKA AND BIB & CLASSIC WATERFOWL PARKA AND BIB

- Retain™ heat retention technology throughout the entire body
- Durable polyester tricot outer shell (ELITE)
- Durable nylon ripstop outer shell (WATERFOWL)
- Waterproof
 Windproof
- Relaxed fit
- Storm flap with snap closures
- Two-way zipper

PARKA FEATURES:

- Polyester body lining, nylon lining in sleeves
- Detachable hood with adjustable drawcord
- Zippered chest pockets
- Zippered side pockets
- Adjustable wrist cuffs with hook and loop tabs
- High collar
- Top-load cargo pockets
- Pass-behind hand warmer pockets
- Zippered interior patch pocket
- Easy access interior pocket
- Adjustable drawcord bottom hem BIB FEATURES:
- Polyester lining High cut bib
- Zippered pockets Side flex points
- Elastic waistband
- Rear pockets Slash pockets
- Thigh-high leg zippers
- Adjustable hook and loop cuff



ELITE WATERFOWL



REALTREE EDGE Sizes: M-3XL / 5330



BLAZE ORANGE



MOSSY OAK SNOWDRIFT



Sizes: M-3XL / 5330

Sizes: M-3XL / 5330

Sizes: M-3XL / 5330



REALTREE MAX-5®		
Parka	Bib	
533000-812-030-16	533200-812-030-16	М
533000-812-040-16	533200-812-040-16	L
533000-812-050-16	533200-812-050-16	XL
533000-812-060-16	533200-812-060-16	2XL
533000-812-070-16	533200-812-070-16	3XL

533200-857-060-20

533200-857-070-20 3XL

2XL

533000-857-060-20

533000-857-070-20

[REGULAR FIT]



REALTREE EDGE Sizes: M-3XL / 5332




BLAZE ORANGE Sizes: M-3XL / 5332



MOSSY OAK SNOWDRIFT Sizes: M-3XL / 5332



REALTREE MAX-5 Sizes: M-3XL / 5332



This is what it looks like when you take something that's great and make it even better.

The Quiet Tech series will keep your core warm without all the extra bulk. Now available in three camo patterns. Get the tech that keeps you quiet, warm, and outdoors longer.

QUIET TECH JACKET AND PANT

- Retain[™] heat retention technology in the main core of the body
- Quiet poly-tricot outer shell
- Waterproof
- Windproof
- Relaxed fit

JACKET FEATURES:

- Bomber style jacket
- Adjustable drawcord hood
- Inner storm flap with chin guard
- Zippered chest pocket
- Zippered hand warmer pockets
- Elastic wrist cuffs
- Elastic waistband

PANT FEATURES:

- Elastic waist with drawcord
- · Knee-high leg zippers
- Storm flaps with snap closures





REALTREE EDGE Sizes: M-3XL / 5310



MAX-5

REALTREE MAX-5 Sizes: M-3XL / 5310



AP BLAZE |

REALTREE AP BLAZE
Sizes: M-3XL / 5310



REALTREE EDGE
Sizes: M-3XL / 5312



REALTREE MAX-5
Sizes: M-3XL / 5312



REALTREE AP BLAZE
Sizes: M-3XL / 5312

REALIREE EDGE"		
Jacket	Pant	
531000-804-030-19	531200-804-030-19	М
531000-804-040-19	531200-804-040-19	L
531000-804-050-19	531200-804-050-19	XL
531000-804-060-19	531200-804-060-19	2XL
531000-804-070-19	531200-804-070-19	3XL
REALT	REE MAX-5®	
Jacket	Pant	
531000-812-030-19	531200-812-030-19	М
531000-812-040-19	531200-812-040-19	L
531000-812-050-19	531200-812-050-19	XL
531000-812-060-19	531200-812-060-19	2XL
531000-812-070-19	531200-812-070-19	3XL
REALTRI	EE AP BLAZE®	
Jacket	Pant	
531000-803-030-19	531200-803-030-19	М
531000-803-040-19	531200-803-040-19	L
531000-803-050-19	531200-803-050-19	XL
531000-803-060-19	531200-803-060-19	2XL
531000-803-070-19	531200-803-070-19	3XL
_	_	

[REGULAR FIT]



GLACIER ECLIPSE JACKET


- Retain[™] heat retention technology throughout the entire body
- · Durable nylon outer shell
- Waterproof
- Windproof
- Relaxed fit
- Quilted fleece lining in body and hood
- Nylon lining in the sleeves for easy on/off
- Inner storm flap with chin guard
- Zippered chest pocket
- Zippered side pockets
- · Zippered sleeve pocket
- Zippered underarm vents for breathability
- Detachable hood with drawcord adjustment
- Adjustable wrist cuffs with hook and loop tabs
- Dovetail style rear
- Drawcord bottom hem



WOMEN'S POLAR ECLIPSE JACKET

- Retain™ heat retention technology throughout the entire body
- Durable nylon outer shell
- Waterproof
- Windproof
- · Women's specific fit
- Quilted fleece lining in body and hood
- Nylon lining in the sleeves for easy on/off
- · Storm flap with snap closures
- Zippered chest pocket
- Zippered side pockets
- Zippered underarm vents for breathability
- Detachable hood with drawcord adjustment
- Adjustable outer wrist cuffs with inner cuff and thumb holes
- · Dovetail style rear
- Drawcord bottom hem







Available in Men's and Women's styles, with an active cut and tailored fit, these jackets are constructed with state of the art patented Retain™ heat retention technology for extreme warmth. Perfect to wear as a casual outer piece in cold weather, or for a day of serious ice fishing, snowmobiling, sporting activities, or tailgating.



Men's 540600-200-030-17 M 540600-200-040-17 L 540600-200-050-17 XL 540600-200-060-17 2XL 540600-200-070-17 3XL

	Women's	
	540600-600-820-17	S
	540600-600-830-17	М
	540600-600-840-17	L
ĺ	540600-600-850-17	XL
	540600-600-860-17	2XL

PURPLE

[REGULAR FIT]

PURPLE

Sizes: S-2XL / 5406



WOMEN'S CLASSIC ELITE PARKA AND BIB

- Retain™ heat retention technology throughout the entire body
- Women's specific fit
- Durable polyester tricot outer shell
- Waterproof
- Windproof

PARKA FEATURES:

- Polyester body lining, nylon lining in sleeves
- Detachable hood with adjustable drawcord
- Chin guard
- Storm flap with snap closures
- Zippered chest pockets
- Zippered side pockets
- Adjustable wrist cuffs with hook and loop tabs
- High collar
- Top-load cargo pockets
- Pass-behind hand warmer pockets
- Zippered interior patch pocket
- Easy access interior pocket
- Adjustable drawcord bottom hem
- Two-way zipper

BIB FEATURES:

- Polyester lining
- · High cut bib
- Zippered pockets
- Side flex points
- Elastic waistband
- Rear pockets
- Slash pockets
- Two-way zipper
- Thigh-high leg zippers
- Storm flaps with snap closures
- Adjustable hook and loop cuff

RETAIN

Stylish high-tech performance with a tapered cut—that's the simplest way to describe our women's outerwear. But what's style without function? This line features our Retain™ and Retain™ Active technologies to keep you warm in any condition. Count on ArcticShield's line of women's clothing and outerwear to deliver exceptional dryness, comfort, and warmth without the bulk, so you can enjoy the advantages of staying out longer.



REALTREE EDGE

Sizes: S-XL / 5332

REALTREE EDGE®		
Parka	Bib	
533000-804-820-18	533200-804-820-18	S
533000-804-830-18	533200-804-830-18	М
533000-804-840-18	533200-804-840-18	L
533000-804-850-18	533200-804-850-18	XL



WOMEN'S HEAT ECHO LIGHT JACKET AND PANT

- Retain™ Active breathable heat retention technology
- Women's specific fit
- Bonded fabric polyester shell with fleece interior
- Fleece interior contains bamboo charcoal fibers which offer natural scent minimization and heat reflective qualities
- Water resistant
- Windproof
- Breathable

JACKET FEATURES:

- Inner storm flap with chin guard
- Zippered mesh chest pockets and zippered mesh slash pockets allow for ventilation
- Adjustable drawcord bottom hem

PANT FEATURES:

- Silicone band shirt keeper
- Elastic waistband
- Adjustable belt with quick release buckle
- Belt loops
- Cargo pockets

RETAIN[®] ACTIVE

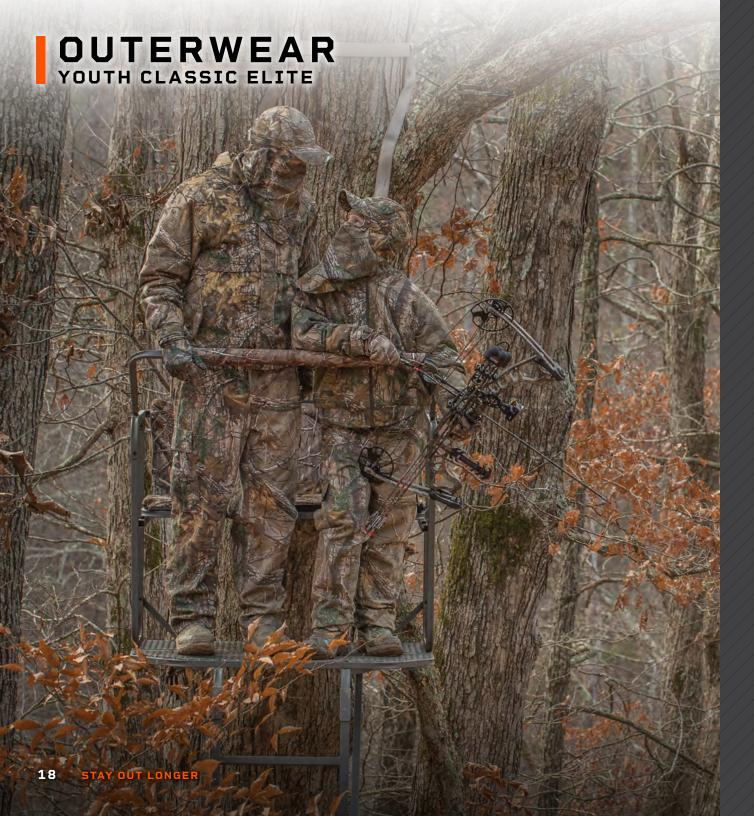


REALTREE EDGE
Sizes: S-XL / 5301



REALTREE EDGE Sizes: S-XL / 5303

REALTREE EDGE®		
Jacket	Pant	
530100-804-820-18	530300-804-820-18	S
530100-804-830-18	530300-804-830-18	М
530100-804-840-18	530300-804-840-18	L
530100-804-850-18	530300-804-850-18	XL



YOUTH CLASSIC ELITE PARKA

NEV

- Retain™ heat retention technology throughout the entire body
- Youth specific fit
- Durable polyester tricot outer shell
- Polyester lining
- Waterproof
- Windproof
- Attached hood
- Chin guard
- Zippered pockets
- Adjustable wrist cuffs w/hook and loop tabs
- Two interior pockets
- Adjustable drawcord waist



YOUTH CLASSIC ELITE BIB

NEW

- Retain[™] heat retention technology throughout the entire body
- · Youth specific fit
- Durable polyester tricot outer shell
- Polyester lining
- Waterproof
- Windproof
- Cargo pocket w/hook and loop closure
- Elastic waistband
- · Knee-high leg zippers
- Storm flaps w/snap closures
- · Adjustable hook and loop cuff



Provide your kids with the Youth Classic Elite line and they'll reap the benefits of our Retain™ heat retention technology, so they can stay in the hunt longer when the going gets cold. With superior warmth and comfort, you'll give them the power to ignore the elements, and a better shot at bagging an unforgettable moment.

REALTREE EDGE Sizes: S-XL / 5330



REALTREE EDGE

Sizes: S-XL / 5332

REALTREE EDGE®		
Parka	Bib	
533000-804-720-20	533200-804-720-20	S
533000-804-730-20	533200-804-730-20	М
533000-804-740-20	533200-804-740-20	L
533000-804-750-20	533200-804-750-20	XL



The weather isn't the challenge—
the challenge lies in properly
preparing for it. This 100%
waterproof, windproof, and
breathable series is perfect for
the active hunter. It's designed
and created with Retain™ Active
heat technology for added warmth
and the outer shell is quiet—
perfect for the stealthy whitetail
hunter who wants to remain
unheard and unseen.

HEAT ECHO SHERPA JACKET AND BIB

- Retain[™] Active breathable heat retention technology
- · Sherpa fleece exterior with fleece lined interior
- Waterproof
 Windproof
- Breathable Lightweight
- Two-way zipper

JACKET FEATURES:

- Attached 3 piece hood with front adjustment
- Inner storm flap with chin guard
- Zippered chest pockets
- Zippered hand warmer pockets
- Articulated elbows
- Elastic inner wrist cuff
- Adjustable drawcord bottom hem
- Extended dovetail rear

BIB FEATURES:

- Low cut bib
- Zippered hand warmer pockets
- Zippered front thigh pockets
- Side flex points
- Elastic waistband
- Thigh-high two-way leg zippers
- Storm flaps with snap closures
- Articulated knees

RETAIN[®] ACTIVE



REALTREE EDGE

Sizes: M-3XL / 5309



REALTREE EDGE

Sizes: M-3XL / 5311

REALTREE EDGE®		
Jacket	Bib	
530900-804-030-19	531100-804-030-19	М
530900-804-040-19	531100-804-040-19	L
530900-804-050-19	531100-804-050-19	XL
530900-804-060-19	531100-804-060-19	2XL
530900-804-070-19	531100-804-070-19	3XL

[ATHLETIC FIT]



HEAT ECHO PREDATOR JACKET

MEM

- Retain™ Active breathable heat retention technology
- Durable, quiet outer shell w/synthetic insulation for added warmth
- Waterproof
- Windproof
- Breathable
- Attached 3 piece hood with front adjustment
- Chin quard
- Inner storm flap on main zipper
- Zippered chest pockets
- Zippered hand warmer pockets
- Articulated elbows
- Wrist cuff w/inner elastic cuff
- Adjustable drawcord waist
- Extended dovetail rear



HEAT ECHO PREDATOR BIB

NEV

- Retain[™] Active breathable heat retention technology
- Quiet exterior w/fleece lined interior
- Waterproof
- Windproof
- Breathable
- Low cut bib
- Two-way zipper
- Zippered hand warmer pockets
- Slash pockets
- Zippered front thigh pockets
- Side flex points
- Elastic waistband
- Thigh-high leg zippers
- Storm flaps w/snap closures
- Storm rtaps w/snap ctosures
- Articulated knees



As the temperatures fall later in the season and the weather gets harsher, you need gear that can overcome it. The Heat Echo Predator is as tough as it gets. 100% waterproof, windproof, and breathable featuring our Retain™ Active technology with additional synthetic insulation to keep you out in the tough elements for late season hunting.




MOSSY OAK SNOWDRIFT

Sizes: M-3XL / 5318

MOSSY OAK SNOWDRIFT®		
Parka	Bib	
531700-857-030-20	531800-857-030-20	М
531700-857-040-20	531800-857-040-20	L
531700-857-050-20	531800-857-050-20	XL
531700-857-060-20	531800-857-060-20	2XL
531700-857-070-20	531800-857-070-20	3XL

[ATHLETIC FIT]



HEAT ECHO STALKER JACKET, PANT, AND HOODIE NEW

- Retain™ Active breathable heat retention technology
- Bonded fabric soft durable shell with fleece interior
- Fleece interior contains bamboo charcoal fibers which offer natural scent minimization and heat reflective qualities
- Windproof
- Breathable
- Water resistant
- Lightweight

JACKET FEATURES:

- Inner storm flap with chin guard
- Zippered chest pocket
- Zippered hand warmer pockets
- Adjustable drawcord bottom hem

PANT FEATURES:

- · Slash pockets with reinforced knife clip panel
- Zippered side pockets
- Adjustable belt with quick release buckle
- Articulated knees

HOODIE FEATURES:

- 3 panel hood with elastic drawcord and barrel locks
- 1/4 zip front with chin guard and inner storm flap
- Large front pocket
- Side pockets
- Two top load pockets with a single storm flap with snaps
- Adjustable drawcord bottom hem

RETAIN. ACTIVE

When summer gives way to fall and the air gets crisp, reach for the Heat Echo Stalker series. Featuring fabrics that stretch for easy mobility and a fleece interior that keeps you comfortable, quiet and warm, this series is perfect for hunters on the move.

Our Retain™ Active technology blocks wind and water so you can retain more body heat than any other products in the market.



REALTREE EDGE Sizes: S-XL / 5316



REALTREE EDGE Sizes: S-XL / 5854

REALTREE EDGE®			
Jacket	Pant	Hoodie	
531500-804-030-20	531600-804-030-20	585400-804-030-20	М
531500-804-040-20	531600-804-040-20	585400-804-040-20	L
531500-804-050-20	531600-804-050-20	585400-804-050-20	XL
531500-804-060-20	531600-804-060-20	585400-804-060-20	2XL
531500-804-070-20	531600-804-070-20	585400-804-070-20	3XL

[ATHLETIC FIT]



Weather-resistant, quiet, and versatile, the stitch-free quilted design wicks away moisture and holds onto your body heat. This product comes with our patent pending Retain™ Active technology and can be utilized as a layer when needed. The Heat Echo Loft has been proven to be durable, windproof, and breathable during an all-day hunt in fluctuating weather conditions.

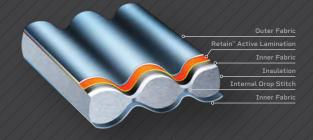
HEAT ECHO LOFT JACKET AND VEST

- Retain[™] Active breathable heat retention technology
- Durable polyester outer shell
- Water resistant
- Windproof
- Breathable
- Lightweight
- Insulated collar
- Inner storm flap with chin quard
- Zippered chest pockets
- Zippered hand warmer pockets
- Adjustable drawcord waist JACKET FEATURES:
- 150g synthetic loft insulation
- Elastic wrist cuff VEST FEATURES:
- 100g synthetic loft insulation

RETAIN® ACTIVE

Our Loft Series use a stitchless manufacturing process which excludes the use of needle holes puncturing the outer fabric.

This allows for windproof construction to keep cold air out, but still provides breathability to improve the thermal performance. You will feel warmer for longer periods of time.





REALTREE EDGE Sizes: M-3XL / 5338



REALTREE EDGE Sizes: M-3XL / 5339

REALTREE ED	GE®
Jacket	
533800-804-030-18	М
533800-804-040-18	L
533800-804-050-18	XL
533800-804-060-18	2XL
533800-804-070-18	3XL
BLACK	
Jacket	
533800-700-030-18	М
533800-700-040-18	L
533800-700-050-18	XL
533800-700-060-18	2XL
533800-700-070-18	3XL
_	

[REGULAR FIT]

REALTREE ED	GE®
Vest	
533900-804-030-18	М
533900-804-040-18	L
533900-804-050-18	XL
533900-804-060-18	2XL
533900-804-070-18	3XL

[REGULAR FIT]

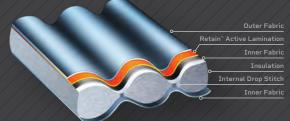


HEAT ECHO LOFT HYBRID JACKET AND PANT

- Retain[™] Active breathable heat retention technology
- Breathable · Lightweight JACKET FEATURES:
- Polyester outer shell with synthetic loft insulation in core
- Stretchable polyester/spandex arms and side panels
- Windproof panels in core Stand-up collar
- Inner storm flap with chin quard
- Zippered hand warmer pockets
- Elastic wrist cuff with thumb hole
- Adjustable drawcord waist PANT FEATURES:
- Polyester outer shell with
- synthetic loft insulationStretchable polyester/spandex
- Elastic waist with drawcord
- Pass through fly
 Elastic stirrups

RETAIN[®] ACTIVE

Our Loft Series use a stitchless manufacturing process which excludes the use of needle holes puncturing the outer fabric.
This allows for windproof construction to keep cold air out, but still provides breathability to improve the thermal performance. You will feel warmer for longer periods of time.



HEAT ECHO LIGHT PERFORMANCE HOODIE

- Retain[™] Active breathable heat retention technology
- Bonded fabric polyester shell with fleece interior
- Fleece interior contains bamboo charcoal fibers which offer natural scent minimization and heat reflective qualities
- Water resistant
- Windproof
- Breathable
- Inner storm flap with chin guard
- Large kangaroo style pocket
- Concealed zippered pocket
- 1/4 zip front
- 3 panel hood with elastic drawcord and barrel locks
- Adjustable drawcord bottom hem





REALTREE EDGE

Sizes: M-3XL / 5323



REALTREE AP BLAZE

Sizes: M-3XL / 5853

REALTREE EDGE®		
Jacket	Pant	
532100-804-030-19	532300-804-030-19	М
532100-804-040-19	532300-804-040-19	L
532100-804-050-19	532300-804-050-19	XL
532100-804-060-19	532300-804-060-19	2XL
532100-804-070-19	532300-804-070-19	3XL

[ATHLETIC FIT]

REALTREE AP BLAZE®		
Hoodie		
585300-803-030-18	М	
585300-803-040-18	L	
585300-803-050-18	XL	
585300-803-060-18	2XL	
585300-803-070-18	3XL	

[ATHLETIC FIT]



The Hydrovore Series is designed to be waterproof, windproof, and breathable, by employing a polyester outer shell. Retain™ Active technology for added warmth. The spandex ripstop fabric provides a 4-way stretch, allowing you to move freely, and keep you dry and comfortable in inclement weather.

HEAT ECHO HYDROVORE JACKET AND PANT

- Retain[™] Active breathable heat retention technology
- Bonded fabric with 4-way stretch ripstop exterior, Retain™ Active technology, and knit interior
- Waterproof
- Windproof
- Breathable
- Lightweight

JACKET FEATURES:

- Attached 3 piece hood with front adjustment
- · High collar
- Inner storm flap with chin guard
- Zippered hand warmer pockets
- Adjustable wrist cuff
- Adjustable drawcord bottom hem
- · Extended dovetail rear

PANT FEATURES:

- Stretch waist
- · Silicone band shirt keeper
- Belt loops
- · Zippered fly with snap closure
- Articulated, double layered, reinforced knees
- Double layered, reinforced inner ankles

RETAIN[®] ACTIVE



REALTREE MAX-5 Sizes: M-3XL / 5313

MAX-5

REALTREE MAX-5

REALTREE EDGE Sizes: M-3XL / 5314

Sizes: M-3XL / 5314

531300-812-060-18 531400-812-060-18 531300-812-070-18 531400-812-070-18

531400-812-030-18

531400-812-040-18

531400-812-050-18

Jacket

531300-812-030-18

531300-812-040-18

531300-812-050-18

WOMEN'S

APPAREL RAINWEAR



TIMBER TANTRUMSizes: M-2XL / 5015

MUDDY WATER
Sizes: M-2XL / 5015



TIMBER TANTRUM Sizes: M-2XL / 5016



MUDDY WATER
Sizes: M-2XL / 5016



TIMBER TANTRUM Sizes: S-XL / 5015



TIMBER TANTRUM

Sizes: S-XL / 5016

TIMBER TANTRUM		
Men's Jacket	Men's Pant	
501500-862-030-15	501600-862-030-15	М
501500-862-040-15	501600-862-040-15	L
501500-862-050-15	501600-862-050-15	XL
501500-862-060-15	501600-862-060-15	2XL
MUDDY WATER		
Men's Jacket	Men's Pant	
	501600-860-030-15	М
501500-860-040-15	501600-860-040-15	L
501500-860-050-15	501600-860-050-15	XL
501500-860-060-15	501600-860-060-15	2XL

TIMBER TANTRUM		
Women's Jacket	Women's Pant	
501500-862-820-16	501600-862-820-16	S
501500-862-830-16	501600-862-830-16	М
501500-862-840-16	501600-862-840-16	L
501500-862-850-16	501600-862-850-16	XL

MEN'S AND WOMEN'S SILENT PURSUIT JACKET AND PANT

- Waterproof
- Windproof
- Breathable
- Quiet, durable, tricot shell

JACKET FEATURES:

- Attached hood
- Storm flap with snap closures
- Zippered slash pockets
- Inside pocket
- Elastic wrist cuffs
- Drawcord bottom hem
- Mesh/taffeta lining

PANT FEATURES:

- Elastic waist with drawcord
- Gusseted leg cuff
- Mesh/taffeta lining

RAINSUIT

Waterproof

JACKET FEATURES:

- Zipper closure with storm flap
- Vented cape back for air flow
- Drawcord hood with visor
- Two front cargo pockets
- Adjustable wrist cuff

PANT FEATURES:

- Elastic waist
- Snap closure at hem

PONCHO

- Waterproof
- Universal adult size
- Side snap closures
- Drawcord hood
- Poncho size: 50" x 80"



Sizes: M-2XL / 5080



to chemicals, including Di(2-ethylhexyl) phthalate (DEHP), which are known to the State of California to cause cancer and birth defects or other reproductive harm. For more information go to www.P65Warnings.ca.gov

WARNING: These products can expose you

REALTREE AP
Size: Universal / 5002

REALTREE AP®	
Rainsuit	
508000-800-030-12	М
508000-800-040-12	L
508000-800-050-12	XL
508000-800-060-12	2XL

REALTREE AP®		
Poncho		
500200-800-004-12	UNIVERSAL	

ACCESSORIES

GLOVES / MITTENS / HAND WARMER



REALTREE EDGE	
Gloves	
526300-804-020-18	S
526300-804-030-18	М
526300-804-040-18	L
526300-804-050-18	ΧI

REALTREE EDGE

Sizes: S-XL / 5263



REALTREE EDGE®	
Gloves	
526400-804-020-19	S
526400-804-030-19	М
526400-804-040-19	L
526400-804-050-19	XL

REALTREE EDGE

Sizes: S-XL / 5264



REALTREE EDGE®		
Gloves		
527400-804-020-19	S	
527400-804-030-19	М	
527400-804-040-19	L	
527400-804-050-19	XL	

REALTREE EDGE

Sizes: S-XL / 5274



REALTREE EDGE®		
Mittens		
527500-804-020-19	S	
527500-804-030-19	М	
527500-804-040-19	L	
527500-804-050-19	XL	

REALTREE EDGE

Sizes: S-XL / 5275

HEAT ECHO SHOOTERS GLOVES 5263

- Retain™ Active breathable heat retention technology
- Bonded fabric polyester shell with fleece interior
- Fleece interior contains bamboo charcoal fibers which offer natural scent minimization and heat reflective qualities
- Water resistant Windproof
- Breathable Lightweight
- Synthetic palm and fingers
- Screen touch sensitive thumb and index finger
- · Reinforced palm · Neoprene cuff

RETAIN. ACTIVE

HEAT ECHO INSULATED SHOOTERS GLOVES 5264

- Retain[™] Active breathable heat retention technology
- · Synthetic insulation · Waterproof
- Windproof Breathable Lightweight
- Silicone grip palm and fingers Neoprene cuff

RETAIN[®] ACTIVE

CLASSIC ELITE GLOVES 5274

- Retain[™] heat retention technology
- Polyester shell with fleece interior
- Textured palm and fingers
- Waterproof Windproof
- Elastic wrist Adjustable wrist back
- Extended gauntlet length with drawcord

RETAIN

CLASSIC ELITE MITTENS 5275

- Retain™ heat retention technology
- Polyester shell with fleece interior
- Textured palm and fingers
- Waterproof
 Windproof
- Separated inner fingers
- Elastic wrist Adjustable wrist back
- Extended gauntlet length with drawcord



TECH FINGER SYSTEM GLOVES 5267

- Retain[™] heat retention technology
- Stretchable polyester outer shell
- 3-in-1 glove system
- Touch sensitive index finger
- Silicone grip palm and fingers
- Touch sensitive thumb
- Textured palm
- Fold-back thumb
- Fold-back outer mitten
- Elastic wrist
- Fleece cuff
- * This product contains magnets



CLASSIC ELITE HAND WARMER 5260

- Retain™ heat retention technology
- Durable outer shell material with added synthetic insulation
- Water resistant
- Windproof
- Neoprene cuffs
- Inner fleece lining
- Interior pockets
- Two exterior pockets for accessories
- · Clear touch screen pocket with waterproof zipper - allows you to use your phone through the pouch
- Exterior clips
- Adjustable web belt with quick release buckle
- fits up to 60" waist

RETAIN





REALTREE EDGE

Size: UNIVERSAL / 5260

REALTREE	EDGE®
Hand Warmer	
526000-804-004-19	UNIVERSAL

[Interior touch screen pocket]

526700-804-050-18

ACCESSORIES

HEADWEAR / CAN COOZIE / SEAT CUSHION / STADIUM SEAT



REALTREE XTRA

Sizes: M/L,XL/2XL / 5204

REALTREE X	TRA®
Beanie	
520400-802-040-17	M/L
520400-802-060-17	XL/2XL





REALTREE XTRA

Size: UNIVERSAL / 5200

REALTREE	XTRA®
Beanie	
520000-802-800-14	UNIVERSAL



REALTREE XTRA

Size: UNIVERSAL / 5201

REALTREE	XTRA®
Headband	
520100-802-800-14	UNIVERSAL



Size: UNIVERSAL / 5902

REALTREE EDGE

Size: UNIVERSAL / 5902

REALTREE	EDGE®	
Baseball Cap		
590200-804-004-18	UNIVERSAL	
REALTREE MAX-5®		
REALTREE	MAX-5®	
REALTREE I Baseball Cap	MAX-5®	



REALTREE EDGE

Size: UNIVERSAL / 5903

CAN COOZIE

- Insulated with Retain[™] heat retention technology to keep your beverages cold
- Fits 12 oz. and 16 oz. cans
- · Wide base keep cans upright
- Heavy-duty material



REALTREE EDGE® Can Coozie 590300-804-999-19 UNIVERSAL

HEAT ECHO LIGHT BEANIE

- Retain[™] Active breathable heat retention technology
- Bonded fabric polyester shell with fleece interior
- Fleece interior contains bamboo charcoal fibers which offer natural scent minimization and heat reflective qualities
- Water resistant
- Windproof
- Breathable
- Stretchable



WOMEN'S FLEECE BEANIE

- Retain™ heat retention technology
- Poly-tricot outer fabric lined with 165 gram fleece
- Double needle stitching
- Ponytail hole in back
- Universal size



WOMEN'S HEADBAND

- Retain™ heat retention technology
- Soft poly-tricot
- · Stretchable panel for easy adjustment
- Reinforced binding at top and bottom
- Universal size



BASEBALL CAP

- · Six panel construction
- Pre-curved bill
- Adjustable hook and loop back

HOT AZ SEAT CUSHION

- Retain™ heat retention technology
- Firm and comfortable dual foam padding disperses uneven surfaces (CAMO VERSION)
- Contoured design
- Carry handle
- Hanging loop



HOT AZ STADIUM SEAT

- Retain™ heat retention technology
- Firm and comfortable dual foam padding disperses uneven surfaces
- Contoured seat design
- Adjustable backrest with heavy-duty fiberglass support
- Backrest straps double as securing straps when not in use
- Carry handle and hanging loop
- Cushion size: 14" x 17" x 3"
- Backrest size: 17" x 15"
- Folded size: 17" x 17" x 3.5"

RETAIN



NFOAKUS

Size: UNIVERSAL / 5606



WINTER MOSS

Size: UNIVERSAL / 5606



BLACK

Size: UNIVERSAL / 5606





NFOAKUS							
Seat Cushion							
560600-863-999-17	15" x 12" x 2.5"						
WINTER MOSS							
Seat Cushion							
560600-400-999-18	15" x 12" x 1.5"						
BLACK							
Seat Cushion							
560600-700-999-17	15" x 12" x 1.5"						

NFOAI	NFOAKUS				
Stadium Seat					
560700-863-999-17	17" x 17" x 3.5"				

NFOAKUS
Size: UNIVERSAL / 5607

T4X

ACCESSORIES BACKPACKS



- Internal metal frame
- Full panel zipper on main cargo area with adjustable side straps
- Zippered organizer pocket
- Twin accessory pockets
- · Webbing loops for accessories
- Top load stuff pocket
- Side accessory pockets with zipper closure
- Adjustable web straps on bottom
- · Padded 3-D mesh back panel
- Adjustable padded 3-D mesh shoulder straps
- Chest strap
 Side pockets on wings
- Padded 3-D mesh wings on waist belt
- Waist belt fits up to a 60" waist
- D-ring attachment Web grab handle
- Pack is hydration compatible hose port, hanging toggles, and inside sleeve



REALTREE XTRA

Size: 2000 cu. in. / 5615





T4X BACKPACK

- Large main cargo area with internal organizer pocket and storm flap
- Piggyback pocket with zippered closure
- Top load stuff pocket with adjustable side straps
- Zippered side pockets with web loops
- Padded 3-D mesh back panel
- Adjustable padded 3-D mesh shoulder straps
- Chest strap
 Side pockets on wings
- · Padded wings on waist belt
- Waist belt fits up to a 60" waist
- D-ring attachment Web grab handle
- Pack is hydration compatible hose port, hanging toggles, and inside sleeve



REALTREE XTRA

Size: 1800 cu. in. / 5614

REALTREE	XTRA®
T4X Backpack	
561400-802-999-15	1800 cu. in.

[Also available

in AP Blaze]

[Also available

in AP Blaze]

T3X BACKPACK NEW · Large main cargo area

- with 3/4 zipper access and storm flap
- Internal organizer pocket
- · Piggyback pocket with zippered closure
- Zippered accessory pocket
- Side stuff pockets
- Webbing loops for accessories
- Padded 3-D mesh back panel
- · Adjustable padded 3-D mesh shoulder straps
- Chest strap
- D-ring attachment
- · Padded grab handle

REALTREE XTRA

Size: 1500 cu. in. / 5613

REALTREE AP BLAZE

Size: 1500 cu. in. / 5613

REALTREE EDGE® T3X Backpack 561300-804-999-20 1500 cu. in. REALTREE AP BLAZE® T3X Backpack 561300-803-999-20 1500 cu. in.

- and storm flap
- Piggyback pocket with zippered closure
- Internal organizer pocket
- Side stuff pockets
- · Padded 3-D mesh back panel
- Adjustable padded 3-D mesh contoured shoulder straps

- · Padded grab handle



[Also available

in AP Blaze]

REALTREE XTRA

Size: 1400 cu. in. / 5612

REALTREE AP BLAZE

Size: 1400 cu. in. / 5612

- Adjustable side compression straps
- Zippered accessory pocket
- D-ring attachment

REALTREE EDGE® T2X Backpack 561200-804-999-20 1400 cu. in. REALTREE AP BLAZE® T2X Backpack 561200-803-999-20 1400 cu. in.

T1X BACKPACK

NEW

- Main cargo area with zipper access and storm flap
- Piggyback pocket with zippered closure
- Webbing loops for accessories
- Adjustable padded 3-D mesh shoulder straps
- Adjustable side compression straps
- · Padded back panel
- D-ring attachment
- Padded grab handle



REALTREE AP BLAZE

Size: 1200 cu. in. / 5611

REALTREE EDGE®						
T1X Backpack						
561100-804-999-20	1200 cu. in.					
REALTREE AF	BLAZE®					
T1X Backpack						
E61100 002 000 20	1200 cu in					



F2X WAISTPACK NEW

- Four zippered pockets
- Webbing loops for accessories
- Padded 3-D mesh wings on waist belt and back panel
- Internal organizer pocket
- Waist belt fits up to a 60" waist
- D-ring attachment
- Web grab handle

F1X WAISTPACK NEW

- Zippered top opening lid
- Webbing loops for accessories
- Padded back panel
- Internal organizer pocket
- Waist belt fits up to a 60" waist
- D-ring attachment
- Web grab handle

DUFFEL BAG

- Zippered top load pocket
- Zippered side pocket
- Two zippered end pockets
- Web grab handles on ends
- Wrap handle with hook & loop closure
- Padded 3-D mesh adjustable/removable shoulder strap
- Packable display/carry bag



REALTREE XTRA

Size: 450 cu. in. / 5603

REALTREE AP BLAZE

Size: 450 cu. in. / 5603



[Also available in AP Blaze]

REALTREE EDGE®					
F2X Waistpack					
560300-804-999-20 450 cu. in.					
REALTREE AP BLAZE®					
F2X Waistpack					
560300-803-999-20	450 cu. in.				







REALTREE XTRA

Size: 200 cu. in. / 5602

REALTREE AP BLAZE

Size: 200 cu. in. / 5602



[Also available in AP Blaze]

REALTREE EDGE®				
F1X Waistpack				
560200-804-999-20	200 cu. in.			
REALTREE AP BLAZE®				
F1X Waistpack				
560200-803-999-20	200 cu. in.			





[Display/Carry Bag]

REALTREE XTRA®			
D1X Duffel			
563000-802-030-15	M (24" x 12")		
D2X Duffel			
563000-802-040-15	L (30" x 14")		
D3X Duffel			
563000-802-050-15	XL (36" x 16")		

ACCESSORIES

H₂O BAGS / GUN CASES



REALTREE MAX-5 Size: 850 cu. in. / 5632



[Shown with Roll-Top Open]



REALTREE MAX-5

Size: 1700 cu. in. / 5633



[Shown with Roll-Top Open]



REALTREE MAX-5

Size: 2900 cu. in. / 5634



[Shown with Roll-Top Open]

REALTREE MAX-5®				
Shell Bag				
563200-812-999-17	11" x 7" x 11.5"			
Blind Bag				
563300-812-999-17	16" x 10" x 10"			
Gear Bag				
563400-812-999-17	22.75" x 15.5" x 23"			

H₂O SHELL BAG

- Waterproof construction
- Heavy-duty material
- Welded seams
- Roll-top closure with quick release buckle doubles as a carry handle
- Removable floor panel
- Adjustable shoulder strap
- 10" x 7" base fits up to 4 boxes of 3" 12 gauge shells
- 11" x 7" x 11.5"
- 850 cu. in.

H₂O BLIND BAG

- Waterproof construction
- Heavy-duty material
- Welded seams
- Roll-top closure with quick release buckle
- Two external side pockets w/water resistant zippers
- Top grab handle
- External shell loops
- Removable/adjustable padded shoulder strap
- Zippered mesh pocket under the lid
- Removable inserts
- 16" x 10" x 10"
- 1700 cu. in.

H₂O GEAR BAG

- Waterproof construction
- Heavy-duty material
- Welded seams
- Roll-top closure with quick release buckles
- Web handles with padded wrap
- Two external web straps with speed clips
- Four heavy-duty D-rings
- 22.75" x 15.5" x 23"
- 2900 cu. in.

G4X RIFLE/SHOTGUN CASE

- Heavy-duty polyester shell
- · Dual density foam padding
- Wrap handle with hook & loop closure
- · Adjustable/removable shoulder strap
- · Webbing loops for accessories
- D-ring hanging loop
- Heavy-duty full length two-way zipper
- Fold-flat design for use as a mat
- Zippered side accessory pocket



G2X RIFLE/SHOTGUN CASE

• Heavy-duty polyester shell

Dual density foam padding

• Wrap handle with hook & loop closure

D-ring hanging loop

Heavy-duty full length zipper



WINTER MOSS				
G2X Rifle Case				
563600-400-004-15	46 in.			
WINTER MOS	S			
G2X Shotgun Case				
563600-400-005-15	52 in.			

H₂O GUN SLEEVE

- Waterproof construction
- · Heavy-duty material
- Welded seams
- Rolltop closure with quick release buckle
- Web handles
- Removable/adjustable padded shoulder strap
- D-ring
- Fits 52" weapon
- with or without a straight case





Constructed of a durable polyester outer shell with water repellent finish to keep moisture out, these spacious sleeping bags feature a polyester synthetic insulation, doubled with Retain™ heat retention technology, to seal in warmth down to approximately 20°F. Easily pack down in a stuff sack for repacking, transport, and storage.

ECHO "MUMMY" SLEEPING BAG

- Durable polyester outer shell with water repellent finish to keep moisture out
- Lining has polyester synthetic insulation doubled with Retain™ heat retention technology to seal in warmth down to approximately 20°F
- Two-way anti-snag main zipper to provide venting, and allow to open to a full blanket
- Chest and zipper baffles to seal out the cold air, and offer better thermal efficiency
- Contoured hood with adjustable closure to seal in heat
- Internal accessory pocket ideal for cell phone or small accessories
- Compression stuff sack for easy repacking, transport, and storage
- Folds down to a low profile in stuff sack Large: 19" x 13"; X-Large: 20" x 13"
- Weighs less than 7 lbs.

RETAIN



[Packable Compression Stuff Sack]



ECHO SLEEPING BAG LINER

- Contains Retain™ heat retention technology to lock in heat down to 50°F
- Use inside your sleeping bag for added warmth on cooler nights
- Durable polyester outer shell with water repellent finish to keep moisture out
- Polyester silk lining feels soft next to your skin
- · Contoured hood with adjustable closure to lock in heat when needed
- Mummy shape to conform to your body
- · Helps prevent wear and tear to your sleeping bag by keeping it clean
- Stuff sack for easy repacking, transport, and storage
- Weighs less than 2 lbs.

WINTER MOSS						
Sleeping Bag						
565000-400-040-17	L (75" x 32")					
565000-400-050-17	XL (92" x 36")					
Liner						
565100-400-999-17	(87" x 36")					



PETS KENNEL COVERS



ArcticShield kennel covers are ideal for anyone who owns a dog in cold climates, because a warm, dry hunting dog is naturally going to perform better in the field. For dog owners in warmer climates, we also offer uninsulated covers.

INSULATED KENNEL COVER

- Retain™ heat retention technology
- Insulated durable 600D polyester w/ backing
- Protects from wind, rain, snow and the cold
- Water resistant
- Wind resistant
- Zippered, vented side windows and zippered main door roll up and secure with toggles/ elastic loops
- Open bottom design for easy on/off



KENNEL COVER

- Uninsulated durable 500D polyester w/ backing
- Water resistant
- Wind resistant
- Two zippered, vented side windows
- roll up and secure with toggles/elastic loops
- Zippered main door
- roll up and secure with toggles/elastic loops
- Open bottom design for easy on/off
- Two buckled/adjustable straps on bottom
- Elastic bottom hem
- Interior buckled/adjustable strap above door





[Our Kennel Pad sizing matches our Kennel Cover sizing] * Kennel Pads sold separately. See page 47. *

Sizes: M-XL / 5704

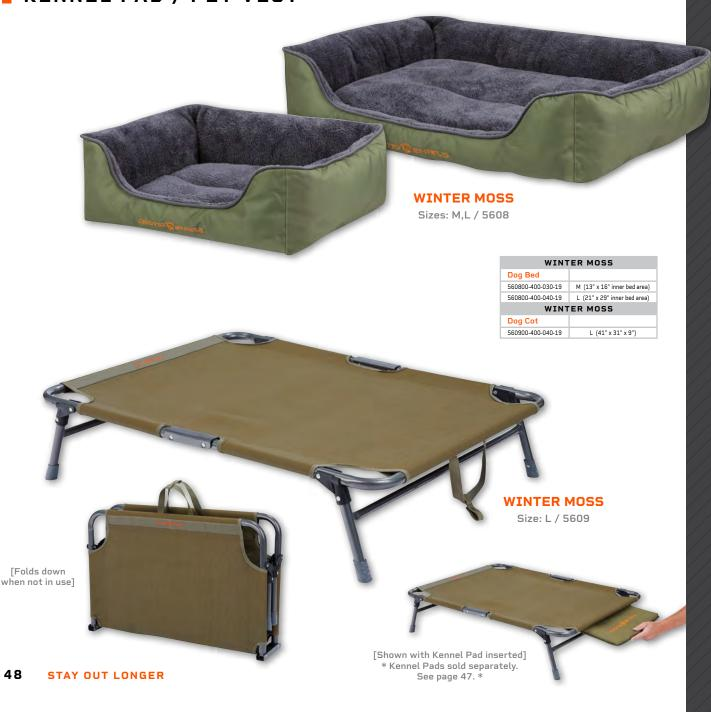
MUDDY WATER					
Insulated					
570400-860-030-15	M (33.5" x 22.5" x 24.75")				
570400-860-040-15	L (38" x 25" x 28")				
570400-860-050-15	XL (41" x 27.5" x 30.25")				
WINTER MOSS					
Uninsulated					
570300-400-030-15	M (33.5" x 22.5" x 24.75")				
570300-400-040-15	L (38" x 25" x 28")				
570300-400-050-15	XL (41" x 27.5" x 30.25")				



WINTER MOSS

Sizes: M-XL / 5703

PETS DOG BED / DOG COT / KENNEL PAD / PET VEST



Our products keep hunters and outdoor enthusiasts warm in cold temperatures. Now the same proven, patented insulating technology is available in tough, easy-to-use dog cots and beds for your hunting dogs and other pets.

DOG BED

- Retain™ heat retention technology
- Durable polyester outer shell
- Durable nylon bottom with non-skid silicone texture
- Sherpa fleece top and inner sides
- Soft and comfortable bed filling

SIZES AVAILABLE

- MEDIUM: 13" x 16" inner bed area
- LARGE: 21" x 29" inner bad area



DOG COT

- Durable, double layered nylon construction
- Heavy-duty steel frame folds up when not in use
- Locking legs fold up when not in use
- Side opening allows for use with a kennel pad for extra warmth (kennel pad not included)
- Grab handles for easy transport

DIMENSIONS

- 41" x 31" x 9" (folds down to 31" x 19.5" x 5.5")
- 10.6 lbs.

KENNEL PAD

- Heavy-duty polyester shell with polyurethane backing
- Waterproof fabric
- Constructed with Retain™ heat retention technology that radiates the dog's body heat back to their body, keeping them warm and comfortable
- Heavy-duty embossed non-skid bottom
- Hanging loop for easy storage or cleaning
- Drainage hole

SIZES AVAILABLE

- MEDIUM: 24" x 16" x 1/2"
- LARGE: 30" x 18" x 1/2"
- X-LARGE: 32" x 22" x 1/2"

RETAIN

PET VEST

- Durable fabric to resist punctures and tears
- Three adjustable body belts and quick release buckles for a secure fit
- Handler's strap for easy recovery





REALTREE MAX-5

Size: S-XL / 1570

P	FΤ	V	ES1	T 51	7F	CH	ΔΙ	Ď.

<u>Item Size</u>	Weight	Neck	Chest	Waist
Small	15 - 30 lbs.	12" - 16"	22" - 28"	18" - 24"
Medium	30 - 60 lbs.	15" - 19"	26" - 32"	22" - 28"
Large	60 - 80 lbs.	18" - 22"	30" - 38"	26" - 32"
X-Large	80 lbs. and over	18" - 24"	30" - 42"	26" - 36"

WINTER MOSS		
Kennel Pad		
560500-400-030-16	M (24" x 16" x 0.5")	
560500-400-040-16	L (30" x 18" x 0.5")	
560500-400-050-16	XL (32" x 22" x 0.5")	

REALTREE MAX-5®		
Pet Vest		
157000-812-020-15	S (15-30 lbs.)	
157000-812-030-15	M (30-60 lbs.)	
157000-812-040-15	L (60-80 lbs.)	
157000-812-050-15	XL (80 lbs. and over)	

WADERS BREATHABLE



HEAT ECHO SELECT XT BREATHABLE CHEST WADER

- Retain[™] Active breathable heat retention technology throughout body and legs
- Retain™ heat retention technology in boots
- 3-ply taslon breathable construction
- Quilted insulation for added warmth
- Reinforced seat area
- Full length chaps over boots
- Steel shank, neoprene lined rubber boots with calendared outsoles
- Adjustable elastic suspenders
- Two-way chest pocket with hand warmer and security pocket
- Adjustable zippered side panels
- Adjustable heavy-duty 2" web belt
- Heavy-duty D-rings

RETAIN ACTIVE


RETAIN

HEAT ECHO SELECT BREATHABLE CHEST WADER

- Retain™ Active breathable heat retention technology throughout body and legs
- Retain™ heat retention technology in boots
- 3-ply tasion breathable construction
- Full length chaps over boots
- Steel shank, neoprene lined rubber boots with calendared outsoles
- Adjustable elastic suspenders
- Two-way chest pocket with hand warmer and security pocket
- Adjustable zippered side panels
- Adjustable heavy-duty 2" web belt
- Heavy-duty D-rings

RETAIN. ACTIVE

RETAIN





REALTREE MAX-5

Sizes: 8-14, 8-14 STOUT / 6402

RE			
Chest Wader			
640200-812-008-17	8	640200-812-081-17	8 STOUT
640200-812-009-17	9	640200-812-091-17	9 STOUT
640200-812-010-17	10	640200-812-101-17	10 STOUT
640200-812-011-17	11	640200-812-111-17	11 STOUT
640200-812-012-17	12	640200-812-121-17	12 STOUT
640200-812-013-17	13	640200-812-131-17	13 STOUT
640200-812-014-17	14	640200-812-141-17	14 STOUT



REALTREE MAX-5

Sizes: 8-14 STOUT / 6401

REALTREE M	IAX-5®
Chest Wader	
640100-812-081-17	8 STOUT
640100-812-091-17	9 STOUT
640100-812-101-17	10 STOUT
640100-812-111-17	11 STOUT
640100-812-121-17	12 STOUT
640100-812-131-17	13 STOUT
640100-812-141-17	14 STOUT

WADERS NEOPRENE / CANVAS / BOOTS



REALTREE MAX-5 Sizes: 8-14, 8-14 STOUT / 6301

REALTREE MAX-5®				
3.5mm Neoprene Deluxe Chest Wader				
630100-812-008-17	8	630100-812-081-17	8 STOUT	
630100-812-009-17	9	630100-812-091-17	9 STOUT	
630100-812-010-17	10	630100-812-101-17	10 STOUT	
630100-812-011-17	11	630100-812-111-17	11 STOUT	
630100-812-012-17	12	630100-812-121-17	12 STOUT	
630100-812-013-17	13	630100-812-131-17	13 STOUT	
630100-812-014-17	14	630100-812-141-17	14 STOUT	



REALTREE MAX-5

Sizes: 8-14, 8-14 STOUT / 6300

R	REALTREE MAX-5®				
3.5mm Neopre	ne Che	st Wader			
630000-812-008-17	8	630000-812-081-17	8 STOUT		
630000-812-009-17	9	630000-812-091-17	9 STOUT		
	-	630000-812-101-17	10 STOUT		
	-	630000-812-111-17	11 STOUT		
630000-812-012-17	12	630000-812-121-17	12 STOUT		
630000-812-013-17	13	630000-812-131-17	13 STOUT		
630000-812-014-17	14	630000-812-141-17	14 STOUT		

3.5mm NEOPRENE DELUXE CHEST WADER

- Retain[™] heat retention technology in boots
- 3.5mm neoprene construction
- Adjustable 4 point neoprene suspender system w/hook and loop
- Self draining two-way pocket hand warmer pocket and security pocket
- Steel shank, neoprene lined rubber boots with cleated outsoles
- Heavy-duty D-rings
- Shell loops
- Heavy-duty 2" web belt
- Rubberized seat area
- Rubberized knee guards



3.5mm NEOPRENE CHEST WADER

- Retain™ heat retention technology in boots
- 3.5mm neoprene construction
- Adjustable H-style suspenders with recessed buckles convert to a belt
- Self draining two-way pocket hand warmer pocket and top load pocket
- Steel shank, neoprene lined rubber boots with cleated outsoles
- Heavy-duty D-rings
- Rubberized seat area
- Rubberized knee guards

RETAIN

CANVAS CHEST WADER

- Retain™ heat retention technology in boots
- Heavy-duty canvas construction
- Steel shank, neoprene lined rubber boots with cleated outsoles
- Adjustable H-style suspenders with recessed buckles convert to a belt
- Front interior pocket
- Heavy-duty D-rings
- Drawcord adjustment



NEOPRENE BOOTS

- Retain™ heat retention technology in boots
- 100% waterproof construction
- 4mm neoprene upper w/rubber overlay
- Air mesh lining
- Steel shank
- · Rubber cleated outsoles
- EVA midsoles
- Pull-up loop
- Heel kicker

RETAIN



REALTREE MAX-5

Sizes: 8-14 / 6201



REALTREE MAX-5

Sizes: 8-14 / 6051

REALTREE MAX-5®		
Canvas Chest Wader		
620100-812-008-17	8	
620100-812-009-17	9	
620100-812-010-17	10	
620100-812-011-17	11	
620100-812-012-17	12	
620100-812-013-17	13	
620100 012 014 17	1.4	

REALTREE X	TRA®		
Neoprene Boots	Neoprene Boots		
605100-802-008-17	8		
605100-802-009-17	9		
605100-802-010-17	10		
605100-802-011-17	11		
605100-802-012-17	12		
605100-802-013-17	13		
605100-802-014-17	14		



Deflects cold outside air away from the body to keep sportsman and women warmer longer with our Retain™ heat retention technology. For concealment when afield, our blind features Realtree Max-5® camouflage specifically designed for hunting waterfowl. Lightweight and compact for easy storage when not in use.

SPEEDZ LAYOUT BLIND

- Durable 600D PU polyester
- Packable, compact, and portable
- Retain™ heat retention technology in backrest, mat, and cover
- Zippered rear storage pocket
- Adjustable head pillow
- Vegetation straps
- Heavy-duty aluminum frame
- · Flip-over cover
- See-through concealment mesh
- Inner comfort pad
- Vegetation straps
- Backrest and mat: 63" x 19" x 13"
- Cover: 78" x 27" x 13"
- Total weight: 9 lbs.

RETAIN



ONYX FLOTATION

INFLATABLE LIFE JACKETS



Our U.S. Coast Guard approved Onyx Inflatable Life Jackets provide the comfort, safety, and peace of mind you want. Great for waterfowl hunting since they are low profile, not bulky, and very comfortable to wear. They won't get in the way when throwing or retrieving decoys, or carrying your shotgun.

ONYX MANUAL INFLATABLE LIFE JACKETS

- Manually inflates when the wearer pulls the "Jerk To Inflate" handle
- Equipped with back-up oral inflation
- Durable nylon outer shell
- Fits adults over 80 lbs.
- Not approved for children under 16 years of age
- Not recommended for weak or non-swimmers
- U.S. Coast Guard approved
- Use appropriate Onyx Rearming Kits





Size: UNIVERSAL / 1310

M-24 MANUAL **INFLATABLE** LIFE JACKET



REALTREE MAX-5

Size: UNIVERSAL / 1309

M-16 MANUAL **INFLATABLE BELT PACK**





PRODUCT IDENTIFIER	M 24	M 16
PRODUCT NAME	M-24 Manual Inflatable Life Jacket	M-16 Manual Inflatable Belt Pack
STYLE NUMBER	1310	1309
U.S. COAST GUARD APPROVAL TYPE	RECREATIONAL: TYPE V (w/ Type III Performance) COMMERCIAL*: N/A	RECREATIONAL: TYPE V (w/ Type III Performance) COMMERCIAL*: N/A
REQUIRED TO BE WORN?**	RECREATIONAL: Required COMMERCIAL: N/A	RECREATIONAL: Required COMMERCIAL: N/A
PRODUCT SIZING	30"-52" Chest	30"- 52" Chest; up to 52" Waist
AUTOMATIC TO MANUAL ONLY CONVERSION	NO	NO
MINIMUM BUOYANCY	22.5 lbs.	22.5 lbs.
SECONDARY DONNING REQUIRED?	NO	YES
REARMING KIT STYLE NUMBER	1350	1370
KIT CONTENTS	24 gram CO₂ cylinder, tab	16 gram CO₂ cylinder, tab

^{*} Commercial Approval: Approved for commercial use on uninspected vessels less than 40 ft. in length not carrying passengers for hire.

REALTREE MAX-5®		
M-24 Manual Inflatable Life Jacket		
131000-812-004-19 UNIVERSAL (30"-52" chest)		
REARMING KIT		
24 Gram Rearming Kit		
135000-701-999-12	24 gram	

REALTREE MAX-5®		
M-16 Manual Inflatable Belt Pack		
130900-812-004-17 UNIVERSAL (30"-52" chest)		
REARMING KIT		
16 Gram Rearming Kit		
137000-701-999-16	16 gram	

^{**} U.S. Coast Guard requirements. State and local requirements may vary.

ONYX FLOTATION

LIFE JACKETS / CUSHION



REALTREE MAX-5

Sizes: M-3XL / 1560



REALTREE MAX-5

Sizes: M-4XL / 1162



REALTREE MAX-5

REALTREE MAX-5

Sizes: UNIV., OVERSIZE / 1160 Size: YOUTH / 1160

FLOTATION JACKET

- Provides better hypothermia protection in colder weather conditions than a traditional vest style
- Soft and flexible flotation foam
- Fleece lined collar and fleece lined chin guard
- Fold flat chin cover with hook and loop
- · Raglan sleeves · Interior pocket
- Hook and loop storm flap
- Expandable cargo speed pockets with flap tabs and drain holes
- Pass behind hand warmer pockets
- Inner wrist cuffs
- · Adjustable wrist cuffs with hook and loop tabs
- Adjustable interior belt
- Mesh drainage Neoprene waistline
- D-Ring attachment for small accessories
- U.S. Coast Guard approved

MESH CLASSIC SPORT VEST

- · Mesh shoulders and back for maximum air flow
- · Adjustable belts to keep vest from riding up
- · Lightweight, durable flotation foam
- D-Ring attachment for small accessories
- Zipper closure
- · U.S. Coast Guard approved

SPORT VEST

- Roomy, easy-access pocket
- · Lightweight, durable flotation foam
- Adjustable belts to keep vest from riding up
- D-Ring attachment for small accessories (ADULT)
- Fits youth 50-90 lbs. (YOUTH)
- U.S. Coast Guard approved

REALTREE MAX-5®		
Flotation Jacket		
156000-812-030-15	M (36"-40" chest; 90 lbs. and over)	
156000-812-040-15	L (40"-44" chest; 90 lbs. and over)	
156000-812-050-15	XL (44"-48" chest; 90 lbs. and over)	
156000-812-060-15	2XL (48"-52" chest; 90 lbs. and over)	
156000-812-070-15	3XI (52"-56" chest: 90 lbs and over)	

REALTREE MAX-5®			
Mesh Classic Sport Vest			
116200-812-030-15	M (36"-40" chest; 90 lbs. and over)		
116200-812-040-15	L (40"-44" chest; 90 lbs. and over)		
116200-812-050-15	XL (44"-48" chest; 90 lbs. and over)		
116200-812-060-15	2XL (48"-52" chest; 90 lbs. and over)		
116200-812-070-15	3XL (52"-56" chest; 90 lbs. and over)		
116200-812-080-15	4XL (56"-60" chest; 90 lbs. and over)		

REALTREE MAX-5®			
Adult Sport Ves	t		
116000-812-004-15	UNIVERSAL (30"-52" chest; 90 lbs. and over)		
116000-812-005-15	OVERSIZE (40"-60" chest; 90 lbs. and over)		
REALTREE MAX-5®			
Youth Sport Ves	st		
116000-812-002-15	YOUTH (50-90 lbs.)		



MOSSY OAK BOTTOMLAND

Size: UNIVERSAL / 1030

GENERAL PURPOSE VEST

- Adjustable belts and chest strap to keep vest from riding up
- Lightweight, durable flotation foam
- Open sided styling
- Large armholes for comfort
- U.S. Coast Guard approved





REALTREE MAX-5

Size: UNIVERSAL / 1020



REALTREE MAX-5 Size: UNIVERSAL / 1102

MOSSY OAK BOTTOMLAND

Size: UNIVERSAL / 1102

- Turns most unconscious
- · Great to have on board
- · U.S. Coast Guard approved

TYPE II LIFE JACKET

MOSSY OAK

BOTTOMLAND

Size: UNIVERSAL / 1020

- wearers face up
- for compliance

REALTREE MAX-5® Type II Life Jacket 102000-812-004-15 UNIVERSAL (90 lbs. and over) MOSSY OAK BOTTOMLAND® Type II Life Jacket 102000-853-004-19 UNIVERSAL (90 lbs. and over)

THROWABLE FOAM CUSHION

- · Convenient webbing grab straps for aid in throwing during rescue and double as convenient carry handles
- · Lightweight, durable flotation foam
- Durable polyester fabric
- U.S. Coast Guard approved

REALTREE MAX-5®		
Throwable Foam Cushion		
110200-812-999-15 15" x 16" x 2.5"		
MOSSY OAK BOTTOMLAND®		
Throwable Foam Cushion		
110200-853-999-19 15" x 16" x 2.5"		

GENERAL INFO

PRODUCT SIZING

BOOT INSULATORS

<u> Item Size</u>	Men's Shoe Size	Women's Shoe Size
Small	6 - 7	8 - 9
Medium	8 - 9	10 - 11
Large	10 - 11	12 - 13
X-Large	12 - 13	14
2X-Large	14 - 15	15

^{*} If in-between sizes, or if intending to wear over thick, heavily insulated boots, choose the next larger size.

MEN'S APPAREL

<u>Item Size</u>	Chest Size	Waist Size	<u>Inseam</u>
Medium	38"- 40"	32"- 34"	31"
Large	42"- 44"	34"- 36"	31"
X-Large	46"- 48"	36"- 38"	31"
2X-Large	50"- 52"	38"- 40"	32"
3X-Large	54"- 56"	40"- 42"	32"

REGULAR FIT: Fits a bit more loose on the body and allows for more layering.

ATHLETIC FIT: More tailored to a tighter fit that is less bulky. Not intended for multiple layers underneath.

WOMEN'S APPAREL

Item Size	Bust Size	Waist Size	Hips/Seat
X-Small (2)	31"- 32"	23"- 24"	35.5"- 36.5"
Small (4-6)	33"- 34"	25"- 26"	37.5"- 38.5"
Medium (8-10)	35"- 36"	27"- 28"	39.5"- 40.5"
Large (12-14)	37.5"- 39"	29.5"- 31.5"	42"- 43.5"
X-Large (16-18)	40.5"- 42.5"	33.5"- 35.5"	45"- 47"

HEAT ECHO LOFT HYBRID

<u>Item Size</u>	Chest Size	Waist Size	<u>Inseam</u>	
Medium	38"- 40"	30"- 32"	31"	
Large	42"- 44"	34"- 36"	32"	
X-Large	46"- 48"	38"- 40"	32"	
2X-I arge	50"- 52"	42"- 44"	33"	

YOUTH APPAREL

<u>Item Size</u>	Chest Size	Waist Size	<u>Inseam</u>
Small	24"- 26"	23"- 25"	22"
Medium	27"- 29"	26"- 28"	24"
Large	30"- 32"	29"- 31"	26"
X-Large	33"- 35"	32"- 34"	28"

GLOVES

<u>Glove Size</u>	<u>Size</u>
Small	8"- 8.5"
Medium	8.5"- 9"
Large	9"- 9.5"
X-Large	9.5"- 10

^{*} Measure around palm with flat hand

BEANIES

<u>Item Size</u>	<u>Hat Size</u>	<u>Head Size</u>
Medium/Large	7-1/8"- 7-1/2"	22"- 23-1/2"
X-Large/2X-Large	7-5/8"- 7-7/8"	23-5/8"- 24-5/8"

RAINWEAR

<u>Item Size</u>	Chest Size	Waist Size	Inseam
Medium	38" - 40"	30" - 34"	30"
Large	42" - 44"	34" - 36"	31"
X-Large	46" - 48"	38" - 42"	32"
2X-Large	50" - 52"	42" - 46"	33"

CLASSIC ELITE BODY INSULATOR SUIT

<u>Item Size</u>	<u>Height</u>		
Small	5'- 5'4"		
Medium	5'4"- 5'8"		
Large	5'8"- 6'		
X-Large	6'- 6'4"		
2X-Large	6'4"- 6'8"		

WADERS - BOOT FOOT

<u>Item Size</u>	<u>Chest Size</u>	<u>Waist Size</u>	<u>Inseam</u>
Size 8	41"	41"	30"
Size 8 STOUT	45"	45"	30"
Size 9	42"	42"	31"
Size 9 STOUT	46"	46"	31"
Size 10	43.5"	43.5"	31"
Size 10 STOUT	47.5"	47.5"	31"
Size 11	45"	45"	31"
Size 11 STOUT	49"	49"	31"
Size 12	46.5"	46.5"	32"
Size 12 STOUT	50.5"	50.5"	32"
Size 13	48"	48"	33"
Size 13 STOUT	52"	52"	33"
Size 14	49.5"	49.5"	33"
Size 14 STOUT	53.5"	53.5"	33"

FLOTATION

See Pages 56-59

PHOTO CREDITS

Adventure Studios - John Linn, Art Helin, In-Depth Outdoors, Bill Konway, Kirk Lindberg, Nielsen Studios, Ramp Media, Realtree, SixSpeed, Morgan Sorensen, Craig Watson









